## AVANTI I Single Square Post Easel Assembly Instructions

## Item No. 92-50404



Center Column		B Left Leg	C Right Leg	<b>D</b> Front Brace
E Back Brace	Center Column Brace	<b>G</b> Tilt Support	Tilt Support Bracket	Lower Canvas Tray
Canvas Bracket	Glides	Large Knob	Small Knob	Locking Nut
(QTY: 3)	(QTY: 4)	(QTY: 5)	(QTY: 6)	
Allen Wrench				

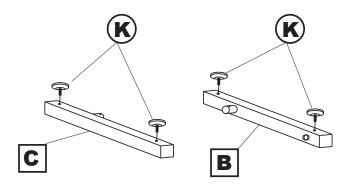
## IMPORTANT

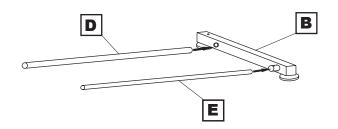
If you have difficulty assembling your table, or need customer service assistance, please call: Martin Universal Design, Inc. customer service hotline at 1-313-895-0700, or email at **custservmud@gmail.com**. If you need additional parts, it is not necessary to contact your dealer. Our Customer Service Representative will forward them to you immediately.

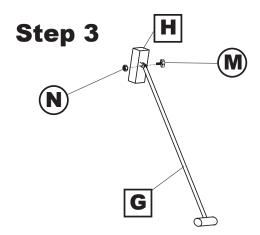


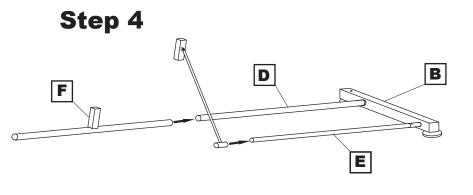
4444 Lawton Street, Detroit, MI 48208 USA TEL: 313-895-0700 FAX: 313-895-0709 www.MartinUniversaldesign.com Email: custservmud@gmail.com Step 1

Step 2



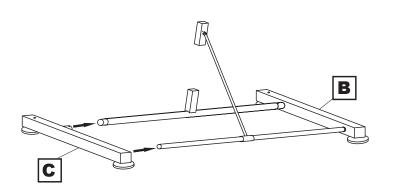


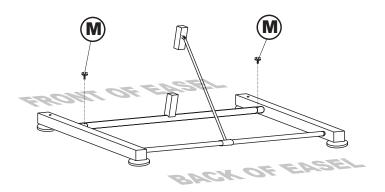




Step 5

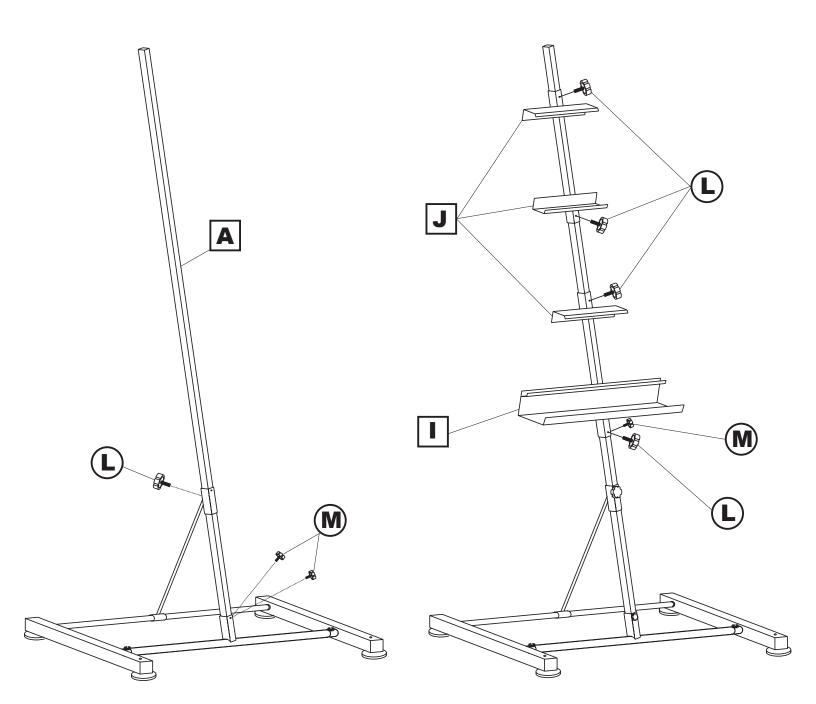
Step 6





Step 7

Step 8



## IMPORTANT

If you have difficulty assembling your table, or need customer service assistance, please call: Martin Universal Design, Inc. customer service hotline at 1-313-895-0700, or email at **custservmud@gmail.com**. If you need additional parts, it is not necessary to contact your dealer. Our Customer Service Representative will forward them to you immediately.



4444 Lawton Street, Detroit, MI 48208 USA TEL: 313-895-0700 FAX: 313-895-0709 www.MartinUniversaldesign.com Email: custservmud@gmail.com